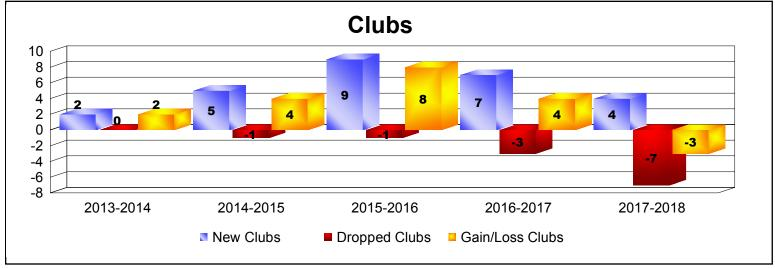
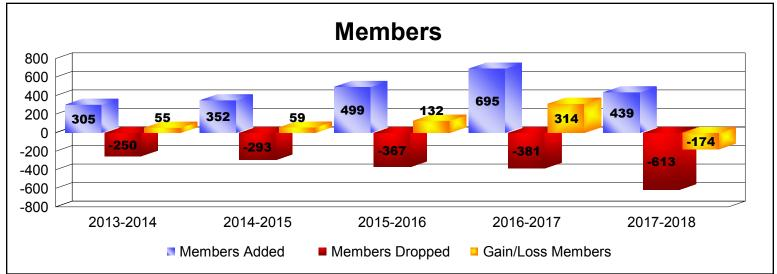
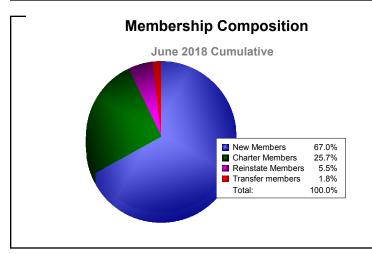
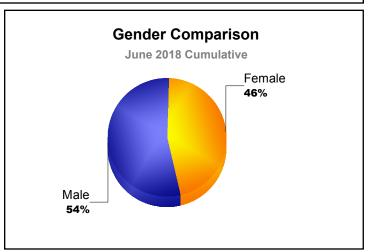
District B 4 As of June 2018 Cumulative

Year	New Clubs	Dropped Clubs	Gain/ Loss Clubs	New Members	Charter Members	Reinstate Members	Transfer Members	Total Member Added	Total Members Dropped	Gain/ Loss Members
2013-2014	2	0	2	218	42	38	7	305	-250	55
2014-2015	5	-1	4	156	167	27	2	352	-293	59
2015-2016	9	-1	8	216	249	27	7	499	-367	132
2016-2017	7	-3	4	511	162	22	0	695	-381	314
2017-2018	4	-7	-3	294	113	24	8	439	-613	-174
Average	5	-2	3	279	147	28	5	458	-381	77









MBR0065 Page 1 of 1 8/27/2018 9:21:41AM